## DEKKO

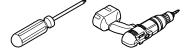
7310 Innovation Blvd, Suite 104 Fort Wayne, IN 46818 Customer Service: 800.829.3101

## **PURL SYSTEM**

Installation Instruction

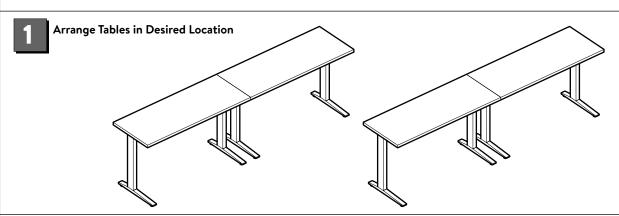
A 962A Supplement D UL Listed Electrical System.

Tools Required

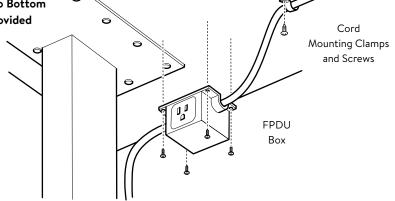


## SYSTEM OVERVIEW:

- Furniture Power Distribution Units are not for permanent installation as part of the building structure and not for mounting in a permanently installed furnishing such as a fixed countertop.
- Maximum Overall System Length = 31ft. Length measured from the face of the NEMA plug to the outside surface of the last unit as pictured in the diagram in Step 4 below.
- The system includes one primary FPDU, that must be mounted. Do not place any component directly on the floor.
- Ensure power supply and system components are properly mounted and protected from pedestrian traffic and do not present a tripping hazard.
- The system is keyed specifically to connect with Dekko proprietary products.



Install Housing End of Primary FPDU to Bottom side of Worksurface with (4) Screws Provided



Install Power Modules Where Desired

"The Purl System supports many Dekko Studio & ECA furniture power distribution products.

Please refer to individual Power Module Installation Instructions. (Also available at dekko.com)."

E.C.N. No: GD23-001265 Part Number: G110446 Page Number: 1 of 2 Revision: D

