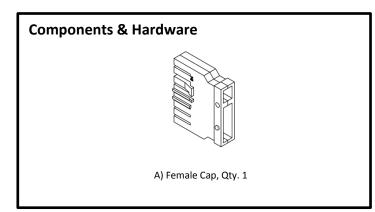

84 FEMALE CAP INSTALLATION

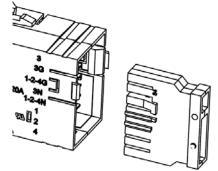






For use with: Electri-Pak mating components only. **Note:** Disconnect all power cables prior to performing any work.

Insert Female Cap (A) into Power Module as shown. Ensure Female Cap is latched behind the catch. Remove by unlatching from beneath the catch and pulling out. Do not pry out.



7310 Innovation Blvd., Suite 104, Fort Wayne, IN 46818 | P: (800)-829-3101 | F: (260)-357-4293